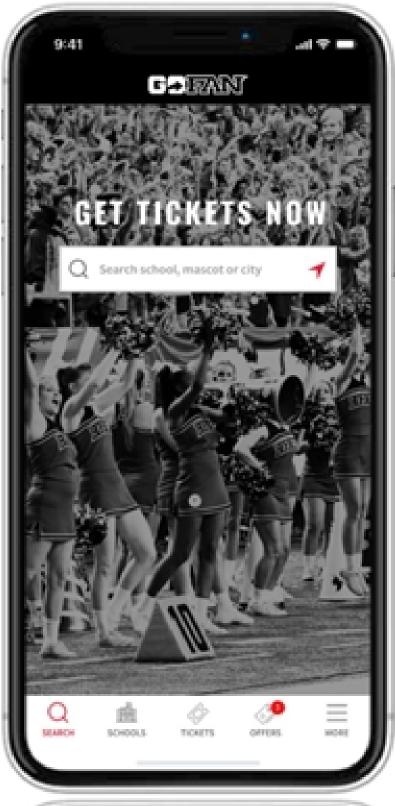
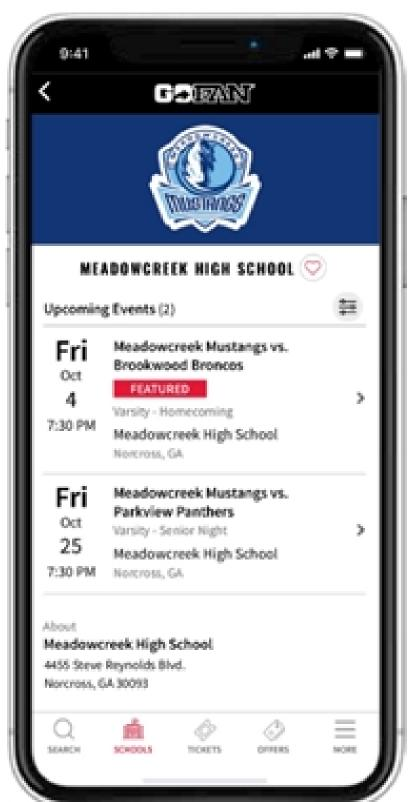
# HOW TO BUY STATE TICKETS

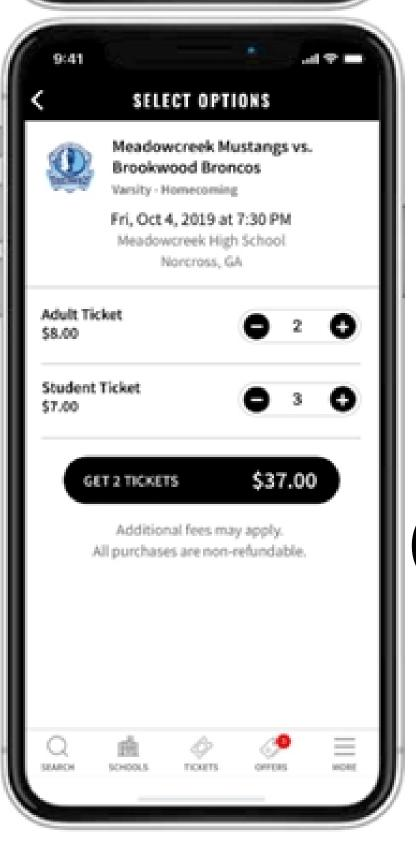
## Purchase your digital tickets on the GoFan app or go to GoFan.com



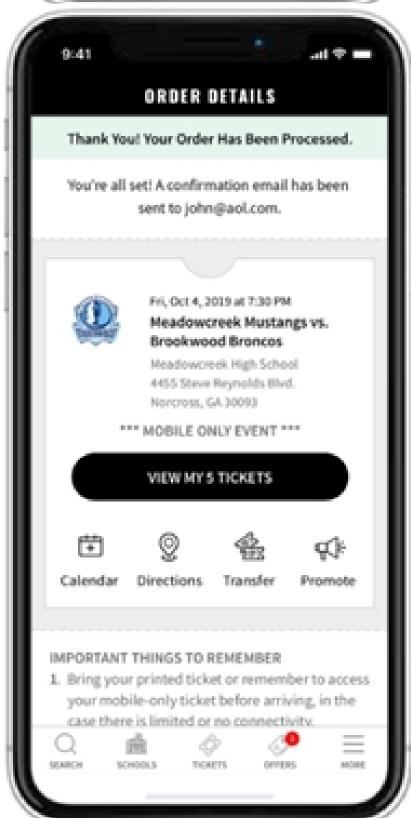
Step 1: Search for IESA



Step 2:
Select your
event and
ticket
quantity



Step 3:
Purchase
tickets
(Apple pay is accepted)



Step 4: Click
"View Tickets"
and present
GoFan
ticket(s) at the
gate

## PRICE FOR DIGITAL TICKETS:

\$8.00 for adults/senior citizens/high school students/K-8 students

REDEEM YOUR TICKETS AT THE GATE FOR AN ALL-DAY WRISTBAND.

### **Important Things To Remember About Your GoFan Tickets**



## 1. Your Phone is Your Ticket

You will gain entry to the event by presenting your tickets using your mobile phone. You will not be able to print these tickets. Screen shots or pictures of your tickets cannot be redeemed.



## 2. Access Tickets Early

Access your mobile ticket before arriving, in the case there is limited or no connectivity.



#### 3. Validate at the Gate

Do not validate your mobile ticket prior to entry. Show screen to authorized personnel only.



#### 4. Transfer Tickets

Simply forward this email to transfer your tickets. Please be mindful that anyone with this email may redeem your tickets.